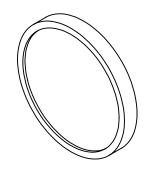
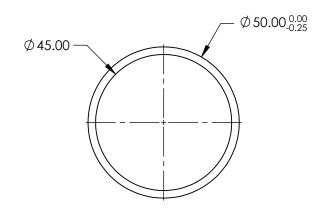
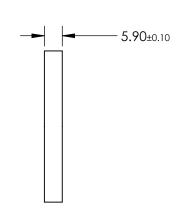

## FOR INFORMATION ONLY: DO NOT MANUFACTURE PARTS TO THIS DRAWING









**BANDPASS FILTER** 

	VALUE
OPTICAL DENSITY	≥4.0
CENTER WAVELENGTH (CWL)	660 +3.0/-1.0 nm
FULL WIDTH HALF MAX (FWHM)	10 ±2 nm
MINIMUM TRANSMISSION	>55 %
BLOCKING	200 - Far IR
SURFACE QUALITY	80-50
CONSTRUCTION	MOUNTED IN BLACK ANODIZED RING
COATING TYPE	TRADITIONAL COATED

SPECIFICATIONS SUBJECT TO CHANGE WITHOUT NOTICE DIMENSIONS ARE FOR REFERENCE ONLY

<b>Control</b> Edmund Optics
------------------------------

THIRD ANGLE PROJECTION	$\phi \Box$	TITLE	Ø50mm, 660nm x 10nm, MOUNTED BANDPASS FILTER	
ALL DIMS IN	mm	DWG NO	67903	SHEET 1 OF 1