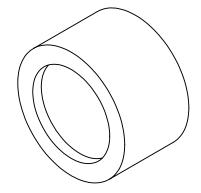
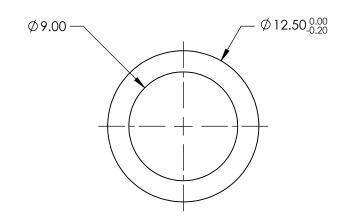
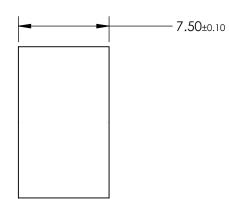

## FOR INFORMATION ONLY: DO NOT MANUFACTURE PARTS TO THIS DRAWING









**BANDPASS FILTER** 

	VALUE
OPTICAL DENSITY	≥3.0
CENTER WAVELENGTH (CWL)	486 ±2 nm
FULL WIDTH HALF MAX (FWHM)	10 ±2 nm
MINIMUM TRANSMISSION	≥45 %
BLOCKING	200 - 1200nm
SURFACE QUALITY	80-50
CONSTRUCTION	MOUNTED IN BLACK ANODIZED RING
COATING TYPE	TRADITIONAL COATED

SPECIFICATIONS SUBJECT TO CHANGE WITHOUT NOTICE DIMENSIONS ARE FOR REFERENCE ONLY

THIRD ANGLE PROJECTION		TITLE	Ø12.5mm , 486nm x 10nm, INTERFERENCE FILTER		
	ALL DIMS IN	mm	DWG NO	65631	SHEET 1 OF 1