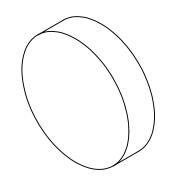
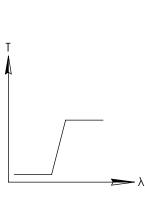
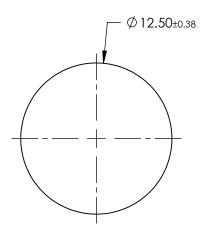
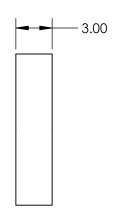
FOR INFORMATION ONLY: DO NOT MANUFACTURE PARTS TO THIS DRAWING









ı	\bigcirc	NGP	22 A	FII	TFR

SPECIFICATIONS SUBJECT TO CHANGE WITHOUT NOTICE DIMENSIONS ARE FOR REFERENCE ONLY

REV. A	VALUE	
SHAPE	PLANO	1
SPECTRAL TRANSMITTANCE † _{ip} (%)	93	
PASSBAND LIMIT 1 λ _{p1} (nm)	640	
CUT-OFF POSITION λ_{c} (nm)	570±6	
STOPBAND LIMIT λ _s (nm)	500	
WAVELENGTH	VIS	1
BEVEL	PROTECTIVE AS NEEDED	

		G	Eamuna Optic	;S [®]
THIRD ANGLE PROJECTION	ϕ	TITLE	Ø12.5mm, SCHOTT OG-570 LONGPASS	FILTER
ALL DIMS IN	mm	DWG NO	54656	SHEET 1 OF 1